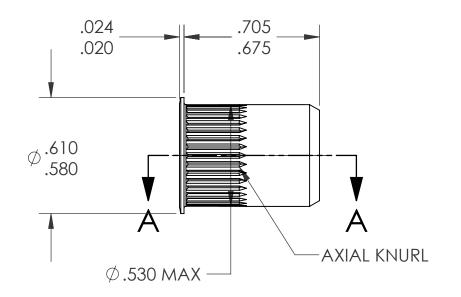
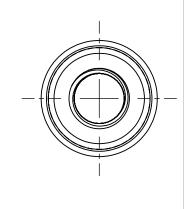
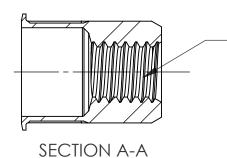
REVISIONS									
REV.	DESCRIPTION	DATE	ECN						
Α	INITIAL RELEASE	4/24/09	1172						









5/16-18 UNC 2B -PER ASME B1.1 MINOR DIA.: .252 - .265

## NOTE:

- 1. GRIP RANGE: .027 .150
- 2. HOLE SIZE: .531 +.006/-.000 AFTER ALL APPLIED FINISHES.
- 3. INSTALLED LENGTH: .470 MAX.
- 4. LUBRICATION: WAX
- 5. INSTALLATION TOOL: SSG 803 SPIN SPIN

				UNLESS OTHERWISE SPECIFIED:  DIMENSIONS ARE IN INCHES TOLERANCES: ANGULAR: MACH± 1 BEND ±1	DRAWN	NAME TWR	DATE 4/24/09							
				TWO PLACE DECIMAL ±01 THREE PLACE DECIMAL ±.002 INTERPRET GEOMETRIC TOLERANCING PER: ASME Y14.5M-1994	CHECKED			TITLE:						
					ENG APPR.	JVK	4/24/09	9						
THIS DRAWING, AND T TAINED HERIN, ARE TH AND ARE NOT TO BE U TO THE INTEREST OF SHEREX SOLUTIONS F					MFG APPR.			SMALL FLANGE OPEN END					)	
	PROPRIETARY AND CONFIDENTIAL			MATERIAL	Q.A.	JVK	4/24/09							
	THIS DRAWING, AND THE INFORMATION CON-			5056 ALUMINUM	COMMENTS:									
	TAINED HERIN, ARE THE PROPERTY OF SHEREX AND ARE NOT TO BE USED IN ANY MANNER DETRIMENT			00007 (2011)11 (011)	E-mail: info@sherex.com		SIZE DWG. NO.			REV				
	TO THE INTEREST OF THE COMPANY.		FINISH	www.sherex.com			A CAK2 2440 450				۸			
	SHEREX SOLUTIONS RESERVES THE RIGHT TO REVISE PART/DRAWING WITHOUT NOTICE.	NEXT ASSY	USED ON	NONE	Phone: 866-474-3739 Fax: 716-875-0358			<b>A</b> CAK3-3118-150			<u>'</u>	Α		
		APPLIC	CATION	DO NOT SCALE DRAWING				SCAL	E: 2:1	WEIGHT:	kg	SHEE	T 1 OF 1	