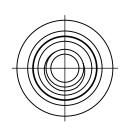
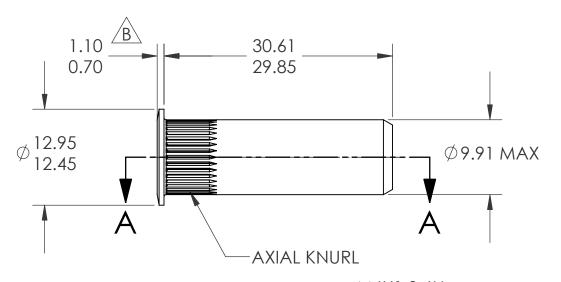
REVISIONS										
ZONE	REV.	DESCRIPTION	DATE	APPROVED						
	Α	NEW RELEASE	5/23/2005	TOO						
	В	ECN 1053	10/17/2007	TOO						

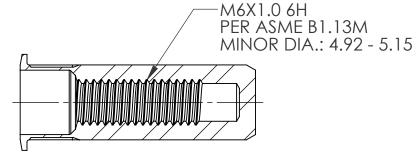






## NOTE:

- GRIP RANGE: 0.7 4.2
- 2. HOLE SIZE: 10.00 +0.15/-0.0 AFTER ALL APPLIED FINISHES.
- 3. INSTALLED LENGTH: 25.53 MAX.
- INSTALLED THREAD DEPTH: 22.73 REF.
- LUBRICATION: NONE 5.
- INST



SECTION A-A

STA	ALLATION TOOL: MS 50	SPIN PULL									
				UNLESS OTHERWISE SPECIFIED:	-	NAME	DATE				
				ANGULAR: MACH± 1 BEND ±1 ONE PLACE DECIMAL ±0.10 TWO PLACE DECIMAL ±0.05  INTERPRET GEOMETRIC TOLERANCING PER: ASME Y14.5M-1994  MATERIAL  302/303 STAINLESS	DRAWN	TOO	5/23/05				
					CHECKED			TITLE.			
					ENG APPR.	TOO	5/23/05	TITLE:  LARGE FLANGE CLOSED EN			
					MFG APPR.	AJP	5/23/05				)
THIS DRAWING, AN TAINED HERIN, ARI AND ARE NOT TO B	PROPRIETARY AND CONFIDENTIAL				Q.A.						
	THIS DRAWING AND THE INFORMATION CON-				COMMENTS:		OLZE DIVIO NO				
	TAINED HERIN, ARE THE PROPERTY OF SHEREX AND ARE NOT TO BE USED IN ANY MANNER DETRIMENT TO THE INTEREST OF THE COMPANY.				E-mail: info@sherex.com www.sherex.com Phone: 866-474-3739 Fax: 716-875-0358		_	SIZE DWG. NO.		REV	
	SHEREX SOLUTIONS RESERVES THE RIGHT TO REVISE PART/DRAWING WITHOUT NOTICE.	NEXT ASSY	USED ON	PASSIVATE			A	CAL1-610-4.2B		Α	
		APPLICATION		DO NOT SCALE DRAWING			SCALE: 2	ALE: 2:1 WEIGHT:.0121 kg SHEET 1 OF		1 OF 1	
	5	4	1	3			2			1	