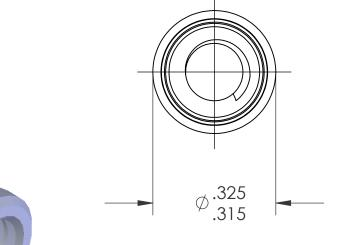
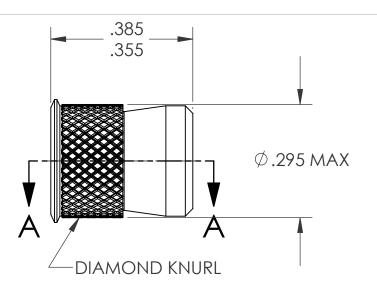
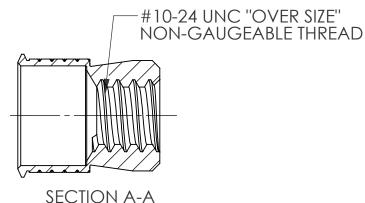
	revisions			
REV.	DESCRIPTION	DATE	ECN	
Α	INITIAL RELEASE	5/12/09	1182	







## NOTE:

- GRIP RANGE: .062 MIN.
- 2. HOLE SIZE: .297 +.005/-.000 AFTER ALL APPLIED FINISHES.
- INSTALLED LENGTH: N/A 3.
- 4. LUBRICATION: NONE
- INSTALLATION TOOL: SSG 802 SPIN SPIN

				UNLESS OTHERWISE SPECIFIED:		NAME	DATE
PROPRIETARY AND CONFIDENTIAL THIS DRAWING, AND THE INFORMATION CON- TAINED HERIN, ARE THE PROPERTY OF SHEREY AND ARE NOT TO BE USED IN ANY MANNER DETRIMENT TO THE INTEREST OF THE COMPANY. SHEREX SOLUTIONS RESERVES THE RIGHT TO REVISE PART/DRAWING WITHOUT NOTICE.			DIMENSIONS ARE IN INCHES TOLERANCES:	DRAWN	TWR	5/12/09	
				ANGULAR: MACH ± 1 BEND ±1 TWO PLACE DECIMAL ±.01 THREE PLACE DECIMAL ±.002	CHECKED		
			INTERPRET GEOMETRIC	ENG APPR.	JVK	5/12/09	
			TOLERANCING PER: ASME Y14.5M-1994	MFG APPR.			
	PROPRIETARY AND CONFIDENTIAL			MATERIAL	Q.A.	JVK	5/12/09
	THIS DRAWING AND THE INFORMATION CON-			304L STAINLESS	COMMENTS:	0-1	
	TO THE INTEREST OF THE COMPANY.			FINISH	E-mail: info@sherex.com www.sherex.com Phone: 866-474-3739 Fax: 716-875-0358		
		NEXT ASSY	USED ON	TIN ALLOY PER ASTM B545			

TITLE: **CADMIUM FREE** KNURLED BODY SWAGING

SIZE DWG. NO. REV CFW1-1024 Α

SCALE: 2:1 WEIGHT: 0013 kg | SHEET 1 OF 1

APPLICATION

3

DO NOT SCALE DRAWING

2