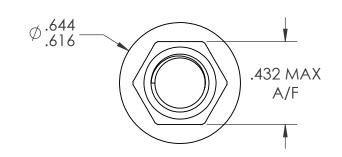
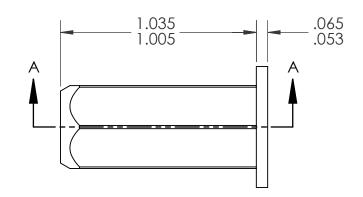
	REVISIONS									
REV.	DESCRIPTION	DATE	ECN							
Α	INITIAL RELEASE	10/17/14	1707							

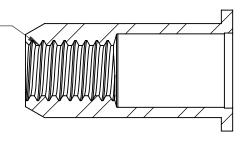






5/16-18 UNC 2B PER ASME B1.1

MINOR DIA.: .252 - .265-



SECTION A-A

2

NOTE:

- GRIP RANGE: .276 .394
- HOLE SIZE: .433 +.004/-.000 A/F AFTER ALL APPLIED FINISHES. INSTALLED LENGTH: .535 REF. 2.
- 3.
- 4. LUBRICATION: NONE
- INSTALLATION TOOL: FLEX 5P/5S SPIN PULL 5.
- THREAD PROOF LOAD MEETS GRADE 5 PER SAE J995: 6,950LBF

				•	1						
				UNLESS OTHERWISE SPECIFIED:		NAME	DATE				
				DIMENSIONS ARE IN INCHES TOLERANCES: ANGULAR: MACH±1 BEND±1 TWO PLACE DECIMAL±.01 THREE PLACE DECIMAL±.005 INTERPRET GEOMETRIC TOLERANCING PER: ASME Y14.5M-1994 MATERIAL C1008/C1010 FINISH ZINC PLATE CLEAR TRIVALENT CHROMATE PER SHEREX SFS-01-001	DRAWN	MJK	10/17/14	2/2			
					CHECKED						
					ENG APPR.	JVK	10/17/14	TITLE:			
	PROPRIETARY AND CONFIDENTIAL THIS DRAWING, AND THE INFORMATION CON- TAINED HERIN, ARE THE PROPERTY OF SHEREX.				MFG APPR			LARGE	ULL HE	X	
THIS					Q.A.	JR	10/17/14				
					COMMENTS:			SIZE DWG. NO. REV			
	AND ARE NOT TO BE USED IN ANY MANNER DETRIMENT TO THE INTEREST OF THE COMPANY.				E-mail: info@sherex.com www.sherex.com Phone: 866-474-3739 Fax: 716-875-0358					04	
	SHEREX SOLUTIONS RESERVES THE RIGHT TO REVISE PART/DRAWING WITHOUT NOTICE.	NEXT ASSY	USED ON					A FHL2-3118-394			Α
		APPLI	CATION	DO NOT SCALE DRAWING				SCALE: 2:1	WEIGHT:	SHE	ET 1 OF 1

3