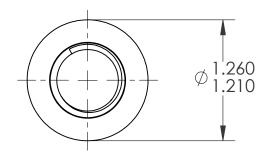
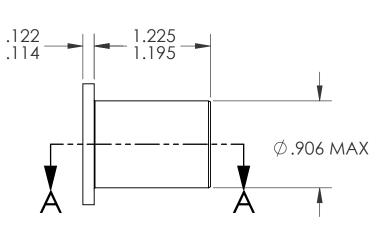
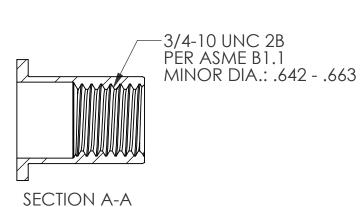
REVISIONS							
REV.	DESCRIPTION	DATE	ECN				
А	INITIAL RELEASE	8/20/13	1618				









NOTE:

- GRIP RANGE: .048 .250 1.
- HOLE SIZE: .907 +.010/.000 AFTER ALL APPLIED FINISHES. INSTALLED LENGTH: .878 REF. 2.
- 3.
- LUBRICATION: NONE 4.
- 5. INSTALLATION TOOL: FLEX 18 SPIN PULL

			UNLESS OTHERWISE SPECIFIED: NAME DATE							
			TOLERANCES: ANGULAR: MACH±1 BEND±1 TWO PLACE DECIMAL ±.01 THREE PLACE DECIMAL ±.005 INTERPRET GEOMETRIC TOLERANCING PER: ASME Y14.5M-1994	DRAWN	CL	8/20/13				
				CHECKED						
				ENG APPR.	JVK	8/20/13	TITLE:			
				MFG APPR.			LARG	ND		
				Q.A.	JVK	8/20/13				
PROPRIETARY AND CONFIDENTI THIS DRAWING, AND THE INFORMATION CON- TAINED HERIN, ARE THE PROPERTY OF SHEREX AND ARE NOT TO BE USED IN ANY MANNER DETRIME			C1010/C1022	COMMENTS: E-mail: info@sherex.com		SIZE DWG. NO. REV				
TO THE INTEREST OF THE COMPANY. SHEREX SOLUTIONS RESERVES THE RIGHT TO REVI PARTIDRAWING WITHOUT NOTICE.		USED ON	FINISH ZINC PLATE CLEAR TRIVALENT CHROMATE PER SHEREX SFS-01-001	www.shere Phone: 866	x.com 6-474-373			RGR2-7510-250		A
	APPLI	CATION	DO NOT SCALE DRAWING	Fax: 716-875-0358			SCALE: 2:	1 WEIGHT: k	g SHE	ET 1 OF 1
5	4		3	2			1			