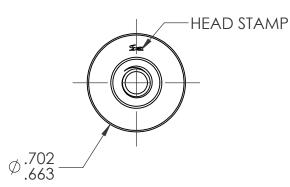
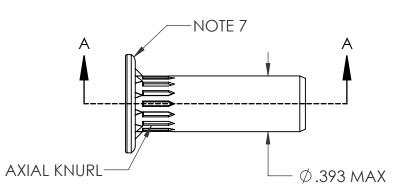
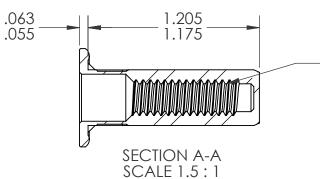
REVISIONS										
REV.	DESCRIPTION	DATE	ECN	INITIALS						
А	INITIAL RELEASE	02/08/2023	4193	MRA						





(10) WEDGES





NOTE:

GRIP RANGE: 0.059 - 0.138 1.

HOLE SIZE: .394 +.006/-.000 AFTER ALL APPLIED FINISHES. 2.

- 3. INSTALLED LENGTH: .994 MAX.
- INSTALLED THREAD DEPTH: .748 MIN. IN MIN. GRIP INSTALLATION TOOL: SPIN-PULL 4.
- 5.
- THREAD MUST MEET GRADE 5 PROOF LOAD PER SAE J995: 4250 lbf. 6.
- DEPOSIT PLASTISOL ALONG OUTER GROOVE OF THE HEAD 7.

				UNLESS OTHERWISE SPECIFIED: DIMENSIONS ARE IN INCHES TOLERANCES: ANGULAR: MACH_1 BEND ±1 TWO PLACE DECIMAL ±01 THREE PLACE DECIMAL ±005	DRAWN	MRA	DATE 2/8/23		\geq				
				INTERPRET GEOMETRIC	ENG APPR.	JVK	2/8/23	TITLE:					
				TOLERANCING PER: ASME Y14.5M-1994	MFG APPR.			1/4"-20 CLOSED END I					
				MATERIAL	Q.A.				F	FLANGE OPTISERT			
PROPRIETARY AND CONFIDE THIS DRAWING, AND THE INFORMATION CON-				C1008/C1010 STEEL	COMMENTS:								
TAINED HERIN, ARE THE PROPERTY OF SHERE AND ARE NOT TO BE USED IN ANY MANNER DE TO THE INTEREST OF THE COMPANY	X TRIMENT				E-mail: info@sherex.com www.sherex.com Phone: 866-474-3739 Fax: 716-875-0358		SIZE DWG. NO.				REV		
SHEREX SOLUTIONS RESERVES THE RIGHT TO PART/DRAWING WITHOUT NOTICE.	NEXT A	SSY U	SED ON	FINISH ZINC PLATE CLEAR TRIVALENT CHROMATE PER SFS-01-001; SC1				OP ⁻	PT2-2520-138BS			A	
		APPLICATION		DO NOT SCALE DRAWING				SCALE:	SCALE: 3:2 WEIGHT:		SI	SHEET 1 OF 1	
5	Ť	1 4		3		2				1	1		