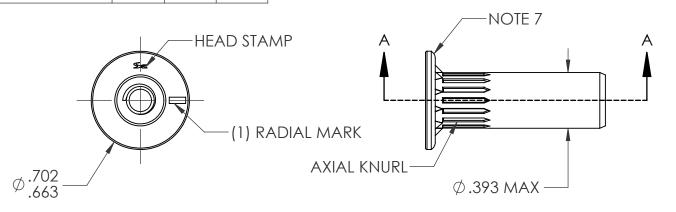
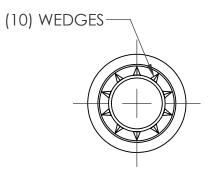
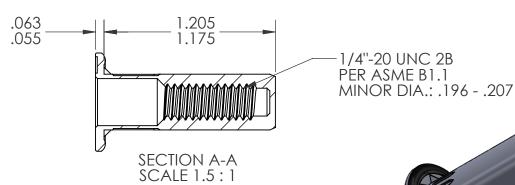
	REVISIONS								
REV.	DESCRIPTION	DATE	ECN	INITIALS					
А	INITIAL RELEASE	02/08/2023	4193	MRA					







NOTE:

- GRIP RANGE: .138 .236
- 2. HOLE SIZE: .394 +.006/-.000 AFTER ALL APPLIED FINISHES.
- 3. INSTALLED LENGTH: .896 MAX.
- INSTALLED THREAD DEPTH: .748 MIN. IN MIN. GRIP 4.
- 5.
- INSTALLATION TOOL: SPIN-PULL THREAD MUST MEET GRADE 5 PROOF LOAD PER SAE J995: 4250 lbf. 6.
- 7.

DEPO	SIT PLASTISOL ALONG	OUTER GROC	OVE OF THE	HEAD.								
				UNLESS OTHERWISE SPECIFIED: DIMENSIONS ARE IN INCHES TOLERANGES: ANGULAR: MACH:: 1, BEND::1	DRAWN	NAME MRA	DATE 2/8/23	5		<i>></i>		
_				TWO PLACE DECIMAL ±.005 THREE PLACE DECIMAL ±.005 INTERPRET GEOMETRIC TOLERANCING PER: ASME Y14.5M-1994	CHECKED			TITI C.				
			ENG APPR.		JVK	2/8/23	TITLE:					
			MFG APPR.				1/4"-20 CLOSEI					
	PROPRIETARY AND CONFIDENTIAL			MATERIAL	Q.A.				FL	ANGE OPTIS	SEKI	
THIS DRAWING, AND THE INFORMATION TAINED HERIN, ARE THE PROPERTY OF AND ARE NOT TO BE USED IN ANY MANN	PROPRIETARY AND CONFIDENTIAL THIS DRAWING, AND THE INFORMATION CON- TAINED HERIN, ARE THE PROPERTY OF SHEREX AND ARE NOT TO BE USED IN ANY MANNER DETRIMENT TO THE INTEREST OF THE COMPANY.			C1008/C1010 STEEL	COMMENTS: E-mail: info@sherex.com www.sherex.com Phone: 866-474-3739 Fax: 716-875-0358		SIZE DWG. NO. REV					
	SHEREX SOLUTIONS RESERVES THE RIGHT TO REVISE PART/DRAWING WITHOUT NOTICE.	NEXT ASSY	USED ON	FINISH ZINC PLATE CLEAR TRIVALENT CHROMATE PER SFS-01-001; SC1			A OPT2-2520-236BS			Α		
		APPLICATION		DO NOT SCALE DRAWING				SCAL	E: 3:2 V	VEIGHT:	SHEE	T 1 OF 1
												

3

2