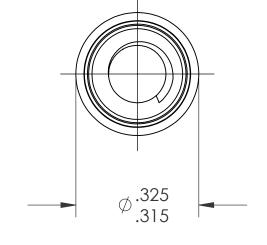
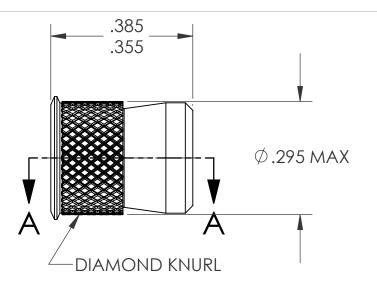
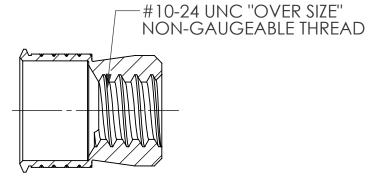
REVISIONS									
REV.	DESCRIPTION	DATE	ECN						
Α	INITIAL RELEASE	5/12/09	1182						







SECTION A-A

NOTE:

- GRIP RANGE: .062 MIN.
- HOLE SIZE: .297 +.005/-.000 AFTER ALL APPLIED FINISHES. INSTALLED LENGTH: N/A 2.
- 3.
- 4.
- LUBRICATION: NONE INSTALLATION TOOL: SSG 802 SPIN SPIN

			UNLESS OTHERWISE SPECIFIED: DIMENSIONS ARE IN INCHES TOLERANCES: ANGULAR: MACH ± 1 BEND ±1	DRAWN	NAME TWR	DATE 5/12/09				
				TWO PLACE DECIMAL ±.01 THREE PLACE DECIMAL ±.002 INTERPRET GEOMETRIC TOLERANCING PER	CHECKED			TITLE:		
					ENG APPR.	JVK	5/12/09	IIILE.		
THIS DRAWIN TAINED HERI AND ARE NO TO THE INTER					MFG APPR.			CADMIUM FREE		
	_			MATERIAL 6061-T6 ALUMINUM FINISH	Q.A.	JVK	5/12/09	KNURLED BODY SWAGING		
	PROPRIETARY AND CONFIDENTIAL				COMMENTS:					
	THIS DRAWING, AND THE INFORMATION CON- TAINED HERIN, ARE THE PROPERTY OF SHEREX AND ARE NOT TO BE USED IN ANY MANNER DETRIMENT				E-mail: info@sherex.com		.com	SIZE DWG. NO.	REV	
	TO THE INTEREST OF THE COMPANY. SHEREX SOLUTIONS RESERVES THE RIGHT TO REVISE				www.sherex.com			▲ CFW3-1024	Α	
	PART/DRAWING WITHOUT NOTICE.	NEXT ASSY	USED ON	TIN ALLOY PER ASTM B545	Phone: 866-474-3739 Fax: 716-875-0358		9	A CI W3-1024		
		ADDI I	CATION	DO NOT SCALE DRAWING				SCALE: 2:1 WEIGHT: 0013 kg SHEE	T 1 OF 1	

3

2