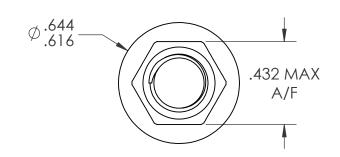
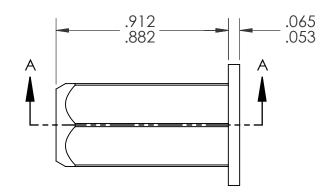
REVISIONS								
REV.	DESCRIPTION	DATE	ECN					
Α	INITIAL RELEASE	10/17/14	1707					

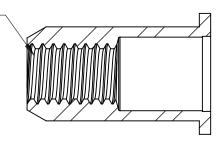






5/16-18 UNC 2B PER ASME B1.1

MINOR DIA.: .252 - .265



SECTION A-A

NOTE:

- GRIP RANGE: .157 .276
- HOLE SIZE: .433 +.004/-.000 A/F AFTER ALL APPLIED FINISHES. INSTALLED LENGTH: .535 REF. 2.
- 3.
- 4. LUBRICATION: NONE
- INSTALLATION TOOL: FLEX 5P/5S SPIN PULL 5.
- THREAD PROOF LOAD MEETS GRADE 5 PER SAE J995: 6,950LBF

			UNLESS OTHERWISE SPECIFIED:		NAME	DATE				
			DIMENSIONS ARE IN INCHES TOLERANCES: ANGULAR: MACH±1 BEND±1 TWO PLACE DECIMAL±.01 THREE PLACE DECIMAL±.005 INTERPRET GEOMETRIC TOLERANCING PER: ASME Y14.5M-1994 MATERIAL C1008/C1010 FINISH ZINC PLATE CLEAR TRIVALENT CHROMATE PER SHEREX SFS-01-001	DRAWN	MJK	10/17/14	2			
				CHECKED						
				ENG APPR.	JVK	10/17/14	TITLE:			
				MFG APPR.			LARGI	X		
PROPRIETARY AND CONFIDENTIAL				Q.A.	JR	10/17/14				
THIS DRAWING, AND THE INFORMATION CON- TAINED HERIN, ARE THE PROPERTY OF SHEREX AND ARE NOT TO BE USED IN ANY MANNER DETRIMENT				COMMENTS: E-mail: info@sherex.com			SIZE DWG. NO. REV			
TO THE INTEREST OF THE COMPANY. SHEREX SOLUTIONS RESERVES THE RIGHT TO REVISE				www.sherex.com Phone: 866-474-3739 Fax: 716-875-0358			A FILL 0.0440.070		76	Α
PART/DRAWING WITHOUT NOTICE.	NEXT ASSY	USED ON					A FHL2-3118-276			A
	APPLI	CATION	DO NOT SCALE DRAWING				SCALE: 2:1	WEIGHT:	SHE	ET 1 OF 1

3

2