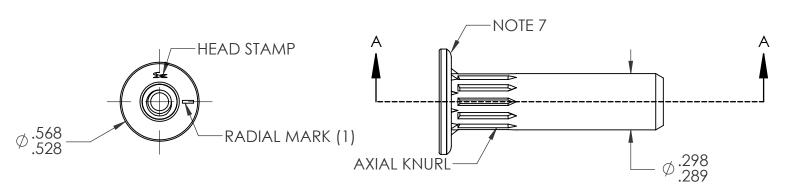
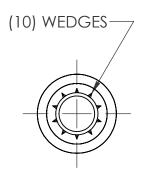
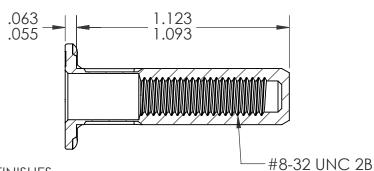
REVISIONS							
REV.	DESCRIPTION	DATE	ECN	INITIAL			
Α	initial release	03/05/21	3794	FCG			







SECTION A-A

NOTE:

GRIP RANGE: .118 - .217

HOLE SIZE: .300 +.006/-.000 AFTER ALL APPLIED FINISHES.

INSTALLED LENGTH: 0.852 MAX.

INSTALLED THREAD DEPTH: .787 MIN. IN MIN. GRIP

5. LUBRICATION: WAX

INSTALLATION TOOL: SPIN-PULL

DEPOSIT PLASTISOL ALONG OUTER GROOVE OF THE HEAD.

SEAL

THIS DRAWING, AND THE INFORMATION CON- TAINED HERIN, ARE THE PROPERTY OF SHEREX AND ARE NOT TO BE USED IN ANY MANNER DETRIMENT TO THE INTEREST OF THE COMPANY. SHEREX SOLUTIONS RESERVES THE RIGHT TO REVISE PARTIDRAWING WITHOUT NOTICE.			DIMENSIONS ARE IN INCHES TOLERANCES: TOLERANCES: TOLERANCES: TOLERANCES: TOLERANCH ± 18 END ±1 THREE PLACE DECIMAL ±.01 THREE PLACE DECIMAL ±.002 INTERPRET GEOMETRIC TOLERANCING PER: ASME Y14.5M-1994 MATERIAL C1008/C1010 FINISH ZINC PLATE CLEAR TRIVALENT	E-mail: info@sherex.com www.sherex.com Phone: 866-474-3739			3
PROPRIETARY AND CONFIDENTIAL				Q.A.			┤ `
				MFG APPR.			T
				ENG APPR.	CL	03/05/21	
				CHECKED			
				DRAWN	FCG	03/05/21	-
			UNLESS OTHERWISE SPECIFIED:		NAME	DATE	(
MUST NOT CONTACT	WEDGES.						

TITLE:

PER ASME B1.1

2

MINOR DIA .: . 130 - . 139

#8-32 LARGE FLANGE CLOSED END OPTISERT W/ SEAL

SIZE DWG. NO. **REV** OPT2-0832-217BS Α

SCALE: 2:1 WEIGHT:

SHEET 1 OF 1

DO NOT SCALE DRAWING